Database on Municipal Solid waste management in the Asia-pacific Region (DaMSAR) - User Manual

1. Structure of the database

The database is in Excel format, and mainly consists of the following two parts:

(1) Main Data Sheet named as "All data(2011-2019)" (referred to as "Main Data Sheet") containing all data. supplementary notes and links to sub-sheets

Country	City/State/Province		Data on MSW generation	
		Proportion of MSW collected (%)	Total MSW generated (tons/day)	Population
	▼	▼ ▼	▼	▼
Bangladesh	Dhaka City	65.0	2,100	
Bangladesh	Dhaka City	66.0	3,000	
Bangladesh	Chittagong City	75.0	1,600	
Bangladesh	Dhaka City			
Bangladesh	Dhaka City		4,098	12,000,000
Fiji	Lautoka market		2	
India	Kolkata Metropolitan Area		350	774,049
India	Uttarpara-Kotrung municipality	75.0	70	159,147
India	Baidyabati municipality	70.0	63	121,110
India	Konnagar municipality	70.0	34	76,122
India	Rishra municipality	60.0	53	124,577
India	Serampore municipality	60.0	90	181,842
India	Champdani municipality	10.0	40	111,251
India	Bangalore City		4,500	9,590,000
Indonesia	Palembang City		998	1,589,780
Indonesia	Balikpapan		485	648,869
•	***	20.5		700 000

(2) Sub-sheets containing information related to composition of waste

Category	Composition (%)
Kitchen waste	59.37
Paper (recyclable)	2.63
Paper (non-recyclable)	13.46
Textile	4.8
Grass & wood	1.64
Plastics (recyclable)	0.89
Plastics (non-recyclable)	7.26
Leather & rubber	0.79
Metal (recyclable)	0.21
Metal (non-recyclable)	0.01
Bottle & glass (recyclable)	1.12
Bottle & glass (non-recyclable)	0.15
Ceramic, stone and soil etc.	1.46
Domestic hazardous wastes	0.65
Sieve Remaining	3.76
Miscellaneous	1.8
TOTAL	100

2. Sub-sheet names and content

The names of the sub-sheets are categorized as follows.

Sub-sheet name	Information contained
"COM-ABC(20xx)"	Composition of household (HH) waste
"D-COM-ABC(20xx)"	Composition of disposed waste

3. Country code

The Main Data Sheet and sub-sheet names contain 3-letter ISO-alpha3 country code (e.g. "ABC" in the table of "2. Sub-sheet names" section above). A complete list of the country code is available at https://unstats.un.org/unsd/methodology/m49/

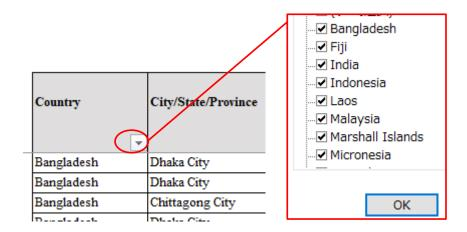
4. Information contained in the database

- + Proportion of MSW collected
- + Total MSW generated
- + Total MSW collected
- + Population
- + Per capita generation rate of household waste
- + Composition of household waste
- + Commercial/institutional waste, waste from public spaces, etc.
- + Quantities managed in recovery facilities
- + Quantities managed in disposal facilities
- + Composition of disposed waste
- + Recyclables extracted from designated disposal sites

5. Data search tips

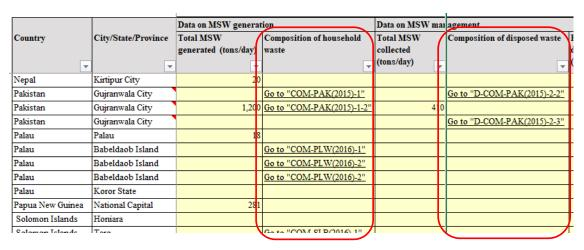
(1) How to find a country

Use pull-down menu to find and choose a country relevant to your search.



(2) Where to find links to each sub-sheet

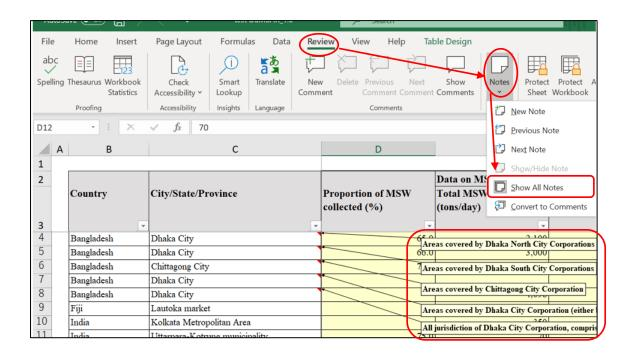
Sub-sheet names are listed in the Main Data Sheet under the data items "Composition of household waste" and "Composition of disposed waste."



(3) How to find notes for the data

Some data cells include notes to explain the data.

Select "Review" tab on the top menu bar. Then, select "Notes" and "Show All Notes" to see notes.



6. Glossary

DDS: designated disposal site

MSN: municipal solid waste,

PCGR: Per capita generation rate

Source types: (i)Report, (ii)Journal Article, (iii)Other